



Welcome to the seventh edition of Kensington's Special COVID-19 Update Series. In this newsletter, we look back on the COVID-19 crisis and the impact it has had and continues to have on the mortgage industry. We focus on the mortgage payment deferral scheme which has now come to an end, the government's two income support schemes and the end of the repossession moratorium.

# **Key Highlights**

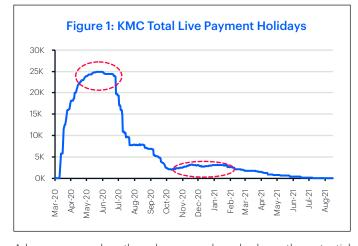
- Mortgage Payment Holidays (MPHs) which were used by close to 2 million mortgage customers in the UK during the pandemic, have ended, and Kensington has exited the last of its MPHs
- Despite initial concerns, the impact on loan performance to date has been limited, but the impending end of the income support offered by CJRS and SEISS could change this
- The moratorium on repossessions has led to an increase in late-stage arrears in UK mortgage portfolios and this is expected to take some time to reverse as the backlog of cases is dealt with

## Introduction

Eighteen months after COVID-19 first hit the UK, wreaking havoc on the mortgage market, the wider economy and most aspects of day-to-day life, it seems we have at last turned the corner. The roll out of the vaccine programme is largely considered to have been a success, all restrictions on daily activities and the operation of businesses have been lifted, and a cautious sense of normality is returning. In this edition of our special COVID-19 newsletter series, we look back in detail on how the crisis has impacted the mortgage industry, the extent to which we have emerged from it and what we can expect going forward.

## **Mortgage Payment Holidays**

One of the first and most significant impacts of COVID-19 on the mortgage industry was the introduction in March 2020 of payment holidays to help alleviate the financial impact of the virus and resulting restrictions on customers. Within weeks, more than 1.8 million (c. 16% of the market) MPHs were taken by customers in the UK, and Kensington saw close to a quarter of its serviced book opting for a payment deferral by June. Starting in the later summer months however, we saw these numbers decrease heavily, and despite several extensions to the scheme (from an initial period of 3 months), live MPHs continued to reduce steadily. A small rise was experienced at the start of the first winter lockdown in November 2020, but new take ups remained low (possibly in part due to the fact that new MPHs and extensions to existing ones could not exceed a total period of 6 months). The scheme closed fully at the end of July this year, and Kensington exited its last payment holiday at the beginning of August. Data for the wider UK market mirrors that of the Kensington portfolio, with a sharp initial take up followed by a steady decline (but is not available for publication).



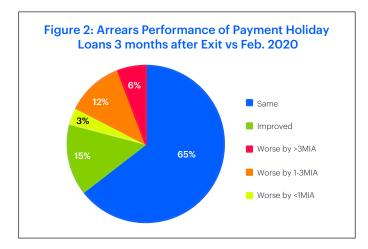
A key concern when the scheme was launched was the potential long-term repercussions it might have, especially on loan performance. While it is still too early to form a precise picture of how loans that were on a payment deferral will perform, initial data is encouraging. We examined c. 24,000 loans in our serviced portfolio that were on a payment deferral at some point during the crisis. We limited the examined pool to loans that were originated at least 1 year prior to the crisis to ensure there was some level of pre-crisis performance data for comparison. We then compared the arrears multiple of each loan 3 months after it exited its final (as some loans were on multiple) payment holiday to the loan's arrears multiple at the end of February 2020 (i.e. the last month before COVID hit the

### PLEASE DO NOT REDISTRIBUTE



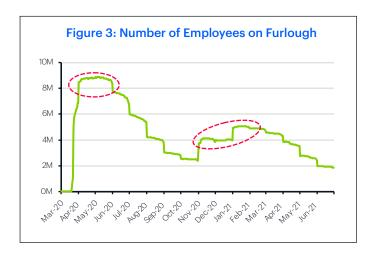


UK). We found that for c.65% of loans the status was unchanged and for c.15% it actually improved in this period. The arrears multiple of c.21% of loans worsened, but for 3% this was by less than 1 contractual monthly payment, and for 12% between 1 and 3 – only 6% are more than 3 months further in arrears than prior to the crisis. This suggests that the post-MPH performance of the majority of loans is unaffected. Of course, at this stage this data is very preliminary and the topic will need to be revisited in 6-12 months, when all other support schemes have come to an end and the long term effect can be more reliably observed.



# **Income Support Schemes**

In parallel to the end of payment holidays, the other two key schemes for customers, the Coronavirus Job Retention Scheme (CJRS, also known as furlough) and Self Employed Income Support Scheme (SEISS), are also closing at the end of this month. Both had a significant impact, as over the 16 months to July 2021, £67.4bn of claims were made for CJRS, and £25.2bn of claims were made in SEISS grants (a fifth and final one covering May-Sep 2021 is still due to be paid). Similar to payment holidays, uptake for both peaked early in the crisis, but they continued to play very important roles in supporting a huge number of people's incomes, particularly in



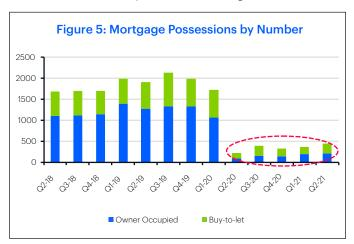
some of the most impacted industries (see prior editions). The number of employees on furlough increased markedly during the winter lockdown. While it has now decreased substantially from a high of almost 9 million in June 2020 to c. 2 million as of this July, there is considerable concern regarding how the end of the scheme will impact the 2 million people still relying on it, even after all restrictions have been lifted. The last SEISS grant covered the period to April 2021, when the UK was still in lockdown, so it is more difficult to gauge the number of self-employed workers still relying on it, but its end will no doubt leave a mark.

Figure 4: SEISS Claims Made

Grants	Period	Total no. of claims	Total value of claims
1st grant	Mar - May 2020	2.6m	£7.6bn
2nd grant	Jun - Aug 2020	2.4m	£5.9bn
3rd grant	Nov - Jan 2021	2.2m	£6.2bn
4th grant	Feb - Apr 2021	1.9m	£5.5bn
5th grant	May - Sep 2021	TBC	TBC
Total 1-4th		9.1m	25.3bn

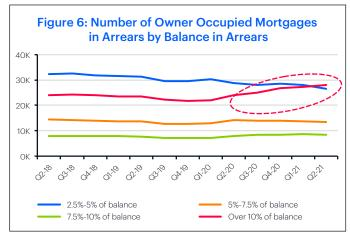
## **Moratorium on Repossessions**

In addition to the schemes described above, mortgage customers who were already experiencing financial difficulties before the pandemic also benefited from the moratorium on repossessions, which was effectively in place from the start of the crisis until April 2021 (it ended briefly at the end of 2020, but a winter truce was in place during most of this time). This essentially means no proceedings took place for over a year, and evictions only resumed in June. The impact this has had can be seen in figure 5, which shows the very sharp drop from an average of almost 2,000 repossessions per quarter in the year before COVID-19 hit, to just over 300 (almost all of which almost would have been voluntary) during the pandemic. While this protection was clearly very important for customers during a difficult time, the consequence is that lenders lost the only tool left to encourage customers in









serious payment arrears to rectify this position. This means that one area where we have seen notable mortgage portfolio deterioration is in the late stage arrears bucket. With litigation unavailable, loans that would normally exit via the repossession route have remained in portfolios. As seen in figure 6, while most arrears buckets have remained fairly constant over the last 3 years, there has a notable increase in the number of loans with a balance of more than 10% in arrears since the 2nd half of 2020. While proceedings have now resumed, we expect the backlog to take upwards of 18 months to clear.

## **Conclusion**

While the end, after 18 long months, of all schemes to support individuals who have been financially impacted by COVID-19 suggests we have finally moved past the point in the pandemic in which people could not get through the crisis without government support, cautious optimism is likely more appropriate than celebration. Many customers have been able to take advantage of the breathing space offered by payment holidays and income support schemes and then returned to making normal payments, but others have not and are unlikely to. Although businesses have had all restrictions lifted, many sectors including travel, entertainment and hospitality are still far from being able to operate at their prior levels. As the schemes come to an end, the extent to which they have been propping up businesses and individuals in unsustainable positions is likely to be revealed. Even those who have come out well will face certain economic hurdles, such as trying to take out a new mortgage after a year of lower income and profits. These issues will be the easier ones to solve - for example . Kensington launched an Income Recovery product last week to help customers whose income was affected by Covid. For the rest, we can only hope that as we go into winter the grip of the virus on our health system, economy and day-to-day lives does not strengthen once again, and we can continue to focus on the recovery.

#### Sources

Fig 1 and 2: KMC internal Data Fig 3 and 4: HMRC coronavirus (COVID-19) statistics Fig 5 and 6: UK Finance Mortgage Data

#### Disclaimer

This document is being provided to you (a) on the basis of your acceptance of this disclaimer; (b) for information purposes only; and (c) on a strictly confidential basis. It may not be reproduced, redistributed or disclosed, in whole or in part, directly or indirectly, to any person without the consent of Kensington Mortgage Company Limited.

The document does not create any legally binding obligations on the part of Kensington Mortgage Company Limited and/or its affiliates (the "Kensington Group"). The recipient of this document assumes the entire risk of any use made of the information contained herein. None of the Kensington Group, any person who controls the Kensington Group, any director, officer, employee nor agent of the Kensington Group or affiliate of any such person has any responsibility for any direct, indirect, consequential or other loss, damage, loss of profits or other result arising from your or any third party's reliance on this information or the accuracy or completeness thereof. We are acting solely in the capacity of an arm's length counterparty and not in the capacity of your financial adviser or fiduciary.

This document and any information contained herein has been obtained from, or are based on, sources believed to be reliable. Numerous assumptions have been used in preparing the information set out in this document, which may or may not be reflected herein.

No representation or warranty (express or implied) is made by the Kensington Group (i) that any information, performance data, modelling or scenario analysis obtained from any source is accurate, complete or up to date; or (ii) as to the fairness, accuracy, adequacy or completeness of the information, the assumptions on which it is based, the reasonableness of any projections or forecasts contained herein or any further information supplied herewith. To the extent that any information or analyses contained in the document are based on public or private sources, such information has not been independently verified and is subject to change from time to time.

No assurance can be given as to the information's accuracy, appropriateness or completeness in any particular context, or as to whether the information and/or the assumptions upon which it is based reflect present market conditions or future market performance. The information should not be construed as predictions or as legal, tax, investment, financial or accounting advice. No assurance can be or is given that the assumptions on the basis of which the information was prepared will prove correct.

This document may include "forward-looking statements". Such statements contain the words "anticipate", "believe", "intend", "estimate", "expect", "will", "may", "project", "plan" and words of similar meaning. All statements included in this presentation other than statements of historical facts are forward-

looking statements. Such forward-looking statements involve known and unknown risks, uncertainties and other important factors that could cause actual results, performance or achievements to be materially different from future results, performance or achievements expressed or implied by such forward-looking statements. Such forward-looking statements are based on numerous assumptions regarding the relevant future business environment. These forward-looking statements speak only as of the date of this document and the Kensington Group expressly disclaims to the fullest extent permitted by law any obligation or undertaking to disseminate any updates or revisions to any forward-looking statements contained herein to reflect any change in expectations with regard thereto or any change in expectations with regard thereto or any change in events, conditions or circumstances on which any such statement is based. Nothing in the foregoing is intended to or shall exclude any liability for, or remedy in respect of, fraudulent misrepresentation.

None of the members of the Kensington Group undertake to update this document, to provide the recipient with access to any additional information or to correct any inaccuracies in any such information which may become apparent.

This document has been sent to you in an electronic form. You are reminded that documents transmitted via this medium may be altered or changed during the process of electronic transmission.